

# **BK-G25, BK-G25T**

# Compact commercial diaphragm gas meters

## **Applications**

Media: Natural gas, town gas, propane, butane, air \*

Industry: Gas supply

Tasks: Gas measurement at operating conditions \*\*

#### **Brief information**

The commercial BK-G25 diaphragm gas meters meet the highest demands with respect to accuracy of measurement and safety. It incorporates both innovative features and gas measurement know-how of many decades. The BK-G25 are supplied in folded form as co-axial and two-pipe versions.

Two measuring units with four measuring chambers each are linked together.

The stroke of the diaphragms is pneumatically stopped and therefore ensures both low bearing loads and a quiet operation.

The synthetic diaphragm is dimensionally stable and stadium shaped.

High-grade materials and components as well as the patented curve K-System ensure a high quality standard.

The K-System perfectly coordinates the movement of the valves with the actual gas flow to the measuring chambers. This ensures excellent linearity even with utilizing small valves.

Due to the optimised slides, Qmin of BK-G25 is stable and the gas meter is not susceptible to contamination (RPF 0.8 to BS4161). The measuring unit is adjusted by a patented needle-and-scale system.

Although the design of the BK-G25 is very robust, the gas meters are still measuring instruments and as such should be handled with care.

Operating principle: Four measuring chambers are separated by synthetic diaphragms. The chambers are filled and emptied periodically, and the movement of the diaphragms is transferred via a gear to the crankshaft. This shaft moves the valves, which control the gas flow. The rotations of the gear are transferred via a magnetic coupling to the index.

The temperature compensation facility of the BK-G25T ensures via a bimetallic element that the stroke of the diaphragms is adapted to the current gas temperature.



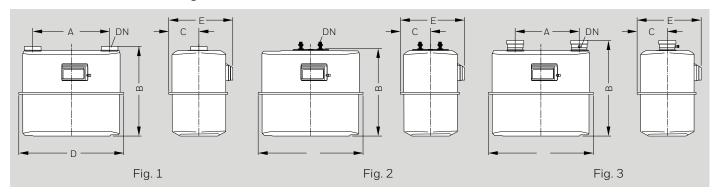
## Main features

- MID conformity approved by PTB
- Approved to EN 1359 by German DVGW
- EU Approval by German PTB
- Flow rates from  $0.25 \,\mathrm{m}^3/\mathrm{h}$  to  $40 \,\mathrm{m}^3/\mathrm{h}$
- Cyclic Volume BK-G25 12 litre BK-G25T 11.2 litre
- Maximum working pressure 0.5 bar
- Fire-proof (HTB) up to 0.1 bar according to EN 1359
- High accuracy and long-term stability
- Powder coated pale grey to RAL 7035
- Standard pulse magnet; retrofitable LF pulser (l=0.1 m³/pulse)
- Not susceptible to contamination (RPF = 0.8)
- Temperature range: Gas temperature: -25 °C to +40 °C, other temperatures on request
- Temperature compensation available
- Intelligent index technology, Chekker system, Absolute-ENCODER and radio applications

<sup>\*</sup> Other media: Inert gases to EN 437

<sup>\*\*</sup> BK-G25T: Measurement of temperature compensated gas volume

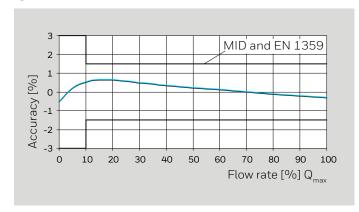
## Dimensions, flow rates, weights

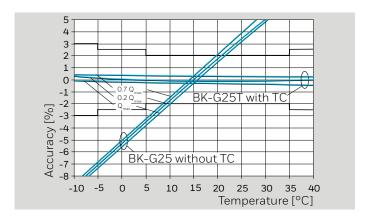


Туре	Fig.	Q <sub>max</sub> [m <sup>3</sup> /h]	Q <sub>min</sub> [m <sup>3</sup> /h]	V [dm³]	Connection		Dimensions [mm]					Weight [kg]
					DN*	Thread*	A*	В	С	D	Е	
BK-G25	1	40	0.25	12	50	2 1/2"	335	398	138	465	289	10.0
BK-G25	2	40	0.25	12	50	4 x M10	-	385	138	465	289	10.6
BK-G25	3	40	0.25	12	-	2" BS746	280	400	138	465	289	10.5

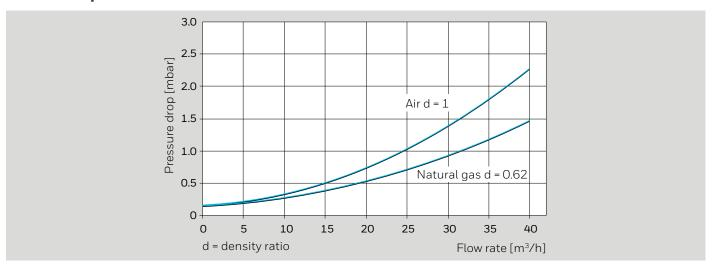
<sup>\*</sup> Other dimensions on request

### Typical error curve BK-G25





## **Pressure drop curve**



 $\textbf{For more information, please contact:} \ www.elster-instromet.com$ 

#### Germany Elster GmbH

Strotheweg 1 49504 Lotte

Tel. +49 541 1214-0 Fax +49 541 1214-370

info-instromet-GE4N@honeywell.com

www.elster-instromet.com

#### **United Kingdom**

Elster Metering Limited

Paton Drive, Tollgate Business Park Beaconside Stafford, ST16 3EF

Tel. +44 1785 275200 Fax +44 1785 275300

solution.elster@honeywell.com www.elster-instromet.com

> Data sheet · GB · 11.18 © 2018 Honeywell

#### Ireland

Active Energy Control Ltd.

Unit 4, Clare Marts, Quin Road

Ennis, Co. Clare

Tel. +353 65 6840600

Fax +353 65 6840610

info@aec.ie www.aec.ie

Honeywell

03251576